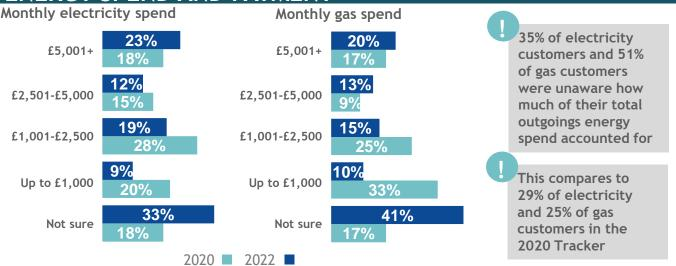
NON-DOMESTIC CONSUMER INSIGHT TRACKER 2022

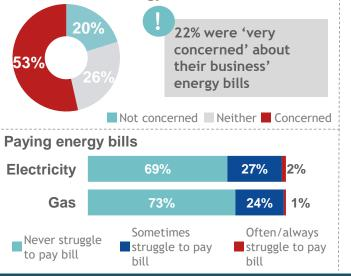


ENERGY SPEND AND PAYMENT

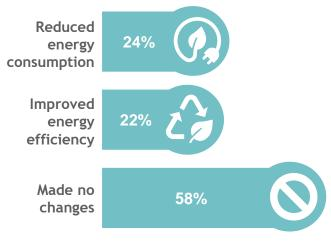


FINANCIAL CONCERNS

Concern about energy bills

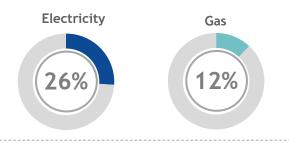


Changes made due to energy bills

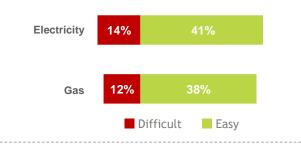


SWITCHING

Incidence of switching in last five years



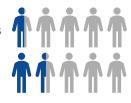
Ease of comparing deals for electricity and gas

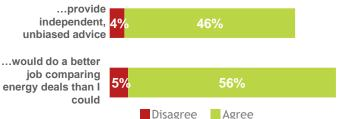


Energy brokers

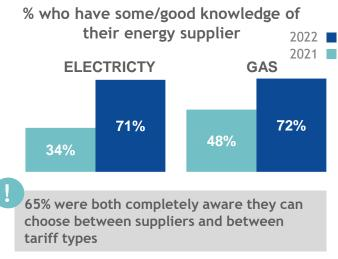
17% have heard of energy brokers


32% of those who were aware currently use an energy broker



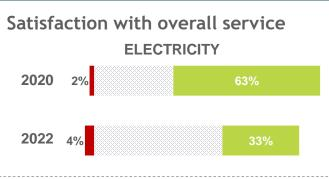


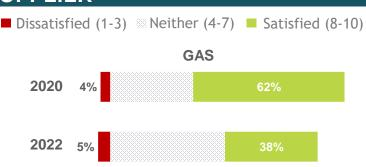
ENGAGEMENT WITH ENERGY SUPPLIER





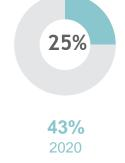
SATISFACTION WITH ENERGY SUPPLIER



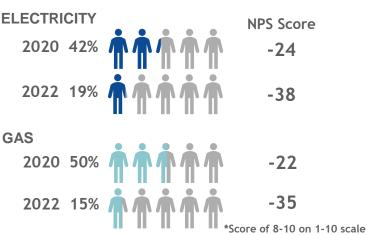




Trust supplier to be fair*



Likelihood to recommend supplier*



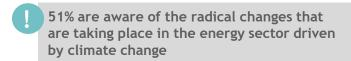
CLIMATE CHANGE

45%

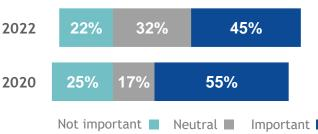
2020

*Score of 8-10 on 1-10 scale





Importance of climate change to your business



Important

